AUSTRALIAN SILICA QUARTZ GROUP LIMITEDMARCH 2021 QUARTERLY REPORT



HIGHLIGHTS

SILICA PROJECTS

Albany White Hill Silica Sand Project

- Scoping Study looking at exports of 0.5 1.0 million tonnes per annum is progressing with assessment of metallurgy, infrastructure requirements, approvals timing, and product market conditions
- > JORC Inferred Resource 11.6Mt with >99.9% SiO2 and <50 ppm Fe203
- Metallurgical testwork confirms potential to produce high grade, low iron sand suitable for solar panel cover glass and other glass applications
- ➤ Testwork indicates the silica sand is conducive to being processed using low capital and operational cost washing screening and gravity technology. Following preliminary discussions with engineering companies, the Company expects the processing plant capital cost to be <\$5m
- ➤ The Silica Sand resource is within a tree farm on private freehold land with an exploration and mining access agreement in place and no clearing of native vegetation required for mining

Other Silica Projects

- Silica sand offtake enquiries remain extremely strong, current unusually high international sea freight rates are impacting buyers ability to source bulk products from Western Australia.
- R&D testwork continues with the aim of achieving a High Purity Silica product (>99.99% SiO2)

JULIMAR ASQ DEVEX 50/50 JV NICKEL COPPER PGE's

- ➤ DevEx completed their first phase of aircore drilling on the Sovereign magnetic complex located on ASQ's E70/3405, along strike from the Chalice Gold Mines Ltd Ni-Cu-PGE Julimar discovery in WA
- ➤ Drilling has confirmed for the first time a close association between the Pd+Pt anomalies and a differentiated mafic-ultramafic intrusion at Sovereign which lies within the highly prospective Julimar Complex.
- DevEx plan to undertake an expanded program of air-core drilling commencing in May 2021 to be followed by ground-based EM and potentially RC and diamond drilling

SOUTH STIRLING NICKEL COPPER PROJECT

- ASQ believes the South Stirling Nickel/Copper Project has the potential for Ni/Cu magmatic sulphide mineralisation associated with mafic-ultramafic intrusions emplaced into granulite facies country rocks
- ➤ Land access negotiations are underway and a Program of Works application has been submitted for initial aircore drilling. The Company is looking to complete this work as soon as the approval is received and a drilling contractor is secured

FINANCIAL

Cash at bank at 31 March 2021 was \$5.9m. The Company has no debt and additional assets including two unencumbered rural properties in the Bindoon area of Western Australia

30 April 2021

ASX Code: ASQ

AUSTRALIAN SILICA QUARTZ

GROUP LTD

ABN: 72 119 699 982

DIRECTORS:

Robert Nash

Non Executive Chairman

Luke Atkins

Non Executive Director

Neil Lithgow

Non Executive Director

Pengfei Zhao

Non Executive Director

CHIEF EXECUTIVE OFFICER AND COMPANY SECRETARY:

Sam Middlemas

Head Office:

Suite 10, 295 Rokeby Road Subiaco WA 6008

Mail:

Suite 10, 295 Rokeby Road Subiaco WA 6008 T: +61 8 9200 8200 F: +61 9 9200 8299 E: admin@asqg.com.au W: www.asqg.com.au

Share Registry: Automic Group

GPO Box 5193
Sydney NSW 2001
T: 1300 288 664 (within Australia)
T: +61 2 9698 5414 (international)
www.automicgroup.com.au



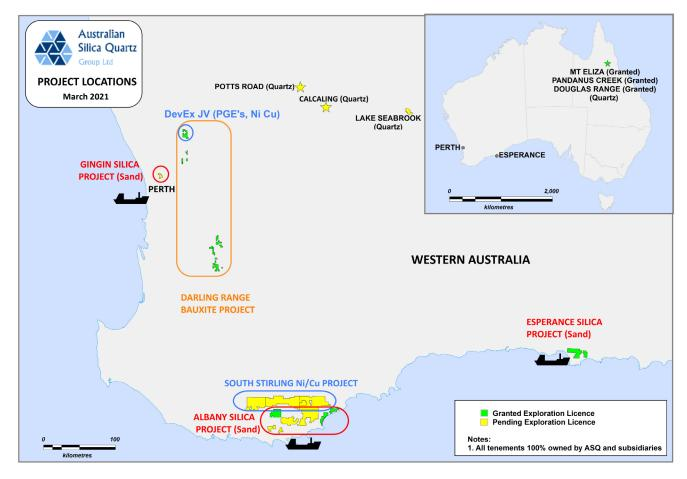


Figure 1: ASQ Project Locations

SILICA SAND PROJECTS – GINGIN, ALBANY AND ESPERANCE

The Gingin Silica Sand Project consists of one application exploration licence located 20km north of Perth, the Albany Silica Sand Project consists of three granted exploration licences and four application exploration licences within 10-80 km of the Port of Albany, the East Esperance Silica Sand Project consists of two granted exploration licences 15-50 km East of the Port of Esperance.

Albany White Hill Silica Sand Project

The Company has entered into an Exploration and Mining Access agreement ("Access Agreement") on a private freehold property located 70km east of Albany (See Figure 2). This property has been selected following extensive desktop assessment and roadside reconnaissance over the last +18 months.

The Access Agreement covers an area of 189 Ha located on ASQ's 100% owned exploration licence E70/5262 and covers access for both exploration and also for mining should the project progress to development. The project area is currently used for tree farming and has been previously cleared of native vegetation.

The Company has completed a Mineral Resource Estimate totalling 11.6 Mt with >99.9% SiO2 and <50 ppm Fe2O3 and extends over a strike length of 1,650m and has a maximum width of 1,565m (ASQ (2021). Maiden High Grade, Low Iron, Silica Sand Resource. ASX Release 28 January, 2021).



Table 1 - Albany White Sand Hill Silica Sand Deposit January 2021 Inferred Mineral Resource Estimate

Size	Tonnes	Yield	Fe ₂ O ₃	Al ₂ O ₃	TiO ₂	CaO	K₂O	Na₂O	MgO	ΣOx.	SiO₂ +LOI
Fract	Mt	(%)	ppm	ppm	ppm	ppm	ppm	ppm	ppm	%	%
Fine	8.2	70.6	46	145	410	12	16	19	10	0.07	99.93
Coarse	3.4	29.1	43	137	668	6	12	19	3	0.09	99.91

Metallurgical testwork results indicate the silica sand is readily processed by conventional washing and gravity separation to produce a very high grade silica sand product that has potential for industries such as general and specialty glass making including solar panel cover glass and optical glass. Other potential applications include foundry and filter sands, electronics component manufacturing and engineered stone manufacturing. The sand is expected to be high yielding with little waste produced (ASQ (2021). Maiden High Grade, Low Iron, Silica Sand Resource. ASX Release 28 January, 2021).

A Scoping Study looking at the suitability of the deposit for development into a 0.5 - 1.0 Mtpa export operation is progressing. The study includes stakeholder consultation, preliminary engineering design, environmental assessment, logistics and market assessments along with operational and capital expenditure estimates and financial modelling.

The Company aims to be able to report the results of the Scoping Study and commence a feasibility study by Q3 2021.

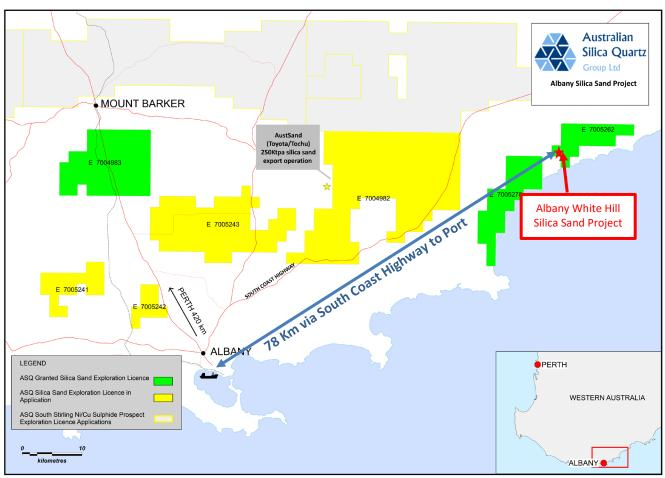


Figure 2: Location of the Albany White Hill Silica Sand Project on E70/5262 east of Albany. ASQ South Stirling Ni-Cu Sulphide tenements shown for context. Other holder tenements not shown.

ASQ/URBAN RESOURCES BUSINESS VENTURE - SILICA SAND PROJECT

ASQ continues to market the two high grade silica sand products developed from the 10.7 million tonnes @ 99.8% SiO2 JORC 2012 Inferred Mineral Resource it delineated at the Bullsbrook tenement M70/326⁽¹⁾ (ASQ (2020). Marella Road Silica Sand Deposit Maiden Resource. ASX release 23 April 2019 & Silica Sand Testwork. ASX Release 29 January 2020). ASQ entered into a binding Heads of Agreement with Urban Resources Pty Ltd on 19 January 2019 ("HOA") to jointly exploit Urban's silica sand deposit.

The HOA continues to be subject to a number of conditions precedent including binding offtake sales, which when satisfied will lead to a formal agreement between the parties.

The Company continues to receive a high level of enquiry for the Marella Road silica sand. Whilst the potential end users report that the sand is suitable for their operations and the ASQ pricing structure is fair, however the present unusually high international sea freight rates (associated with increased global shipping demand and Covid-19 related costs) is a challenge for end users based in Asia looking to import sand from Australia.

JULIMAR ASQ/DEVEX JOINT VENTURE - NICKEL COPPER PGE'S

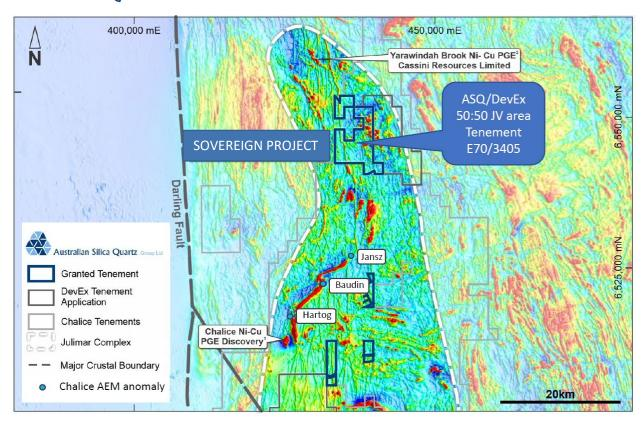


Figure 3: Location of Julimar Complex Sovereign Project with existing Ni-Cu-PGE discoveries on Aeromagnetic RTP image

ASQ and DevEx Resources Limited ("DevEx", ASX: DEV), are engaged in a joint venture, (JV) on the portion of the 6x7km Sovereign magnetic complex located on ASQ's E70/3405 with DevEx earning-in to the non-bauxite rights of the tenement by an initial spend of \$3m to earn a 50% interest with a minimum spend of \$250,000. Once DevEx has earnt its initial 50% interest, ASQ may elect to contribute to further exploration to maintain its 50% interest, or opt to allow DevEx to spend an additional \$3m to earn a further 20% interest with ASQ diluting (ASQ (2020). ASQ Reaches Agreement for Exploration Funding of its Tenement in Julimar Region, WA. ASX Release 1 June 2020).

E70/3405 and the Sovereign magnetic complex is located along strike from the **Chalice Gold Mines Ltd** (ASX: CHN) nickel-copper-platinum group elements (Ni-Cu-PGE) Julimar discovery in WA (see Figure 3).

^{1.} Mining lease M70/326 is held by Stefanelli Developments Pty Ltd. An agreement between Urban and Stefanelli grants Urban the exclusive right to conduct mining on M70/326 subject to an owner royalty and options up to 30 June 2022. Negotiations are continuing to extend the agreement for an additional 5 years to 30 June 2027.



During the quarter DevEx completed first pass aircore drilling which identified an extensive (+3km) area of elevated palladium and platinum (Pd+Pt) and Cu associated with a thick differentiated maficultramafic intrusion (peridotite-olivine websterite-gabbronorite observed in drill chips) at the Sovereign Project in the Julimar Region of Western Australia (see Figure 4) (ASQ (2021) Drilling at Sovereign Project Confirms Mafic/Ultramafic intrusion with Elevated PGE's and Copper. ASX Release 27 April 2021).

DevEx plans to undertake an expanded program of air-core drilling commencing in May 2021 to be followed by ground-based EM and potentially RC and diamond drilling.

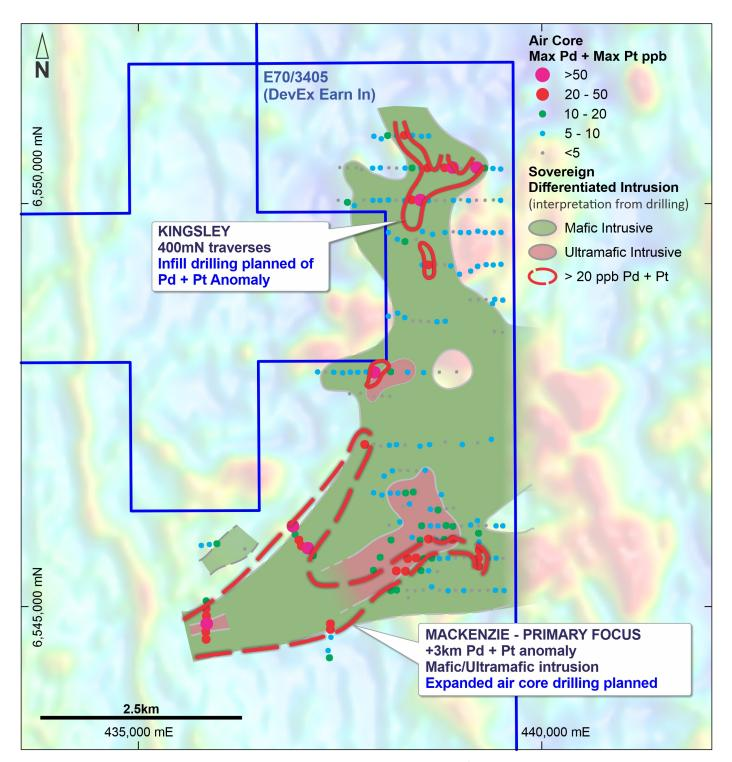


Figure 4: Sovereign Project: DevEx broad spaced air-core drilling and interpreted mafic/ultramafic differentiated intrusion of the Julimar Complex

SOUTH STIRLING NICKEL COPPER PROJECT – ALBANY FRASER BELT, WESTERN AUSTRALIA

ASQ has secured a strategic landholding position in the Biranup Zone of the Albany-Fraser Orogeny located in the south-west of Western Australia in the shires of Plantagenet and the City of Albany (see Figure 5 & 6) following the identification of an anomalous drill hole with elevated Ni, Cu and Cr (ASQ (2020). Exploration Update. ASX Release 23 September 2020). Iluka drill hole W00324 was logged as ending in dark orange brown saprolite at a depth of 28.5 – 30 m. The Company considers the copper, nickel, and chromium results to be highly anomalous. Key element assay results for the W00324 EOH sample are given in Table 2.

The Company considers the project area has the potential for Nickel-Copper magmatic sulphide mineralisation associated with mafic-ultramafic intrusions emplaced into granulite facies country rocks.

ASQ is currently working on securing an aircore drill contractor to undertake initial drilling aimed to validate the Iluka result and complete close spaced step out holes. A program of works application for this drilling has been submitted for the holes located on roads and land access is being sought for additional holes.

Table 2. EOH assay results for Iluka air-core drill hole W00324

Easting	Northing	From	То	Cu	Ni	Со	Cr	Zn
mGD/	N94 mGDA94	metres	metres	ppm	%	ppm	%	ppm
6020	24 6172779	28.5	30	974	0.79	832	0.52	523

The Company is continuing to develop an exploration strategy for the greater application area.

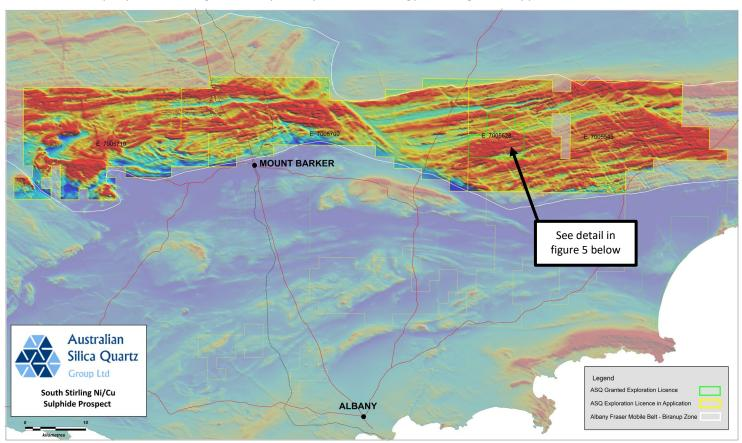


Figure 5. ASQ tenements overlying airborne magnetics with the outline of the Biranup Zone of the Albany-Fraser Mobile Belt. ASQ Albany Silica Sand Project tenements shown for context. Other holder tenements not shown. Albany Fraser Mobile Belt – Biranup Zone from the GSWA 1:500,000 Interpreted Bedrock Geology



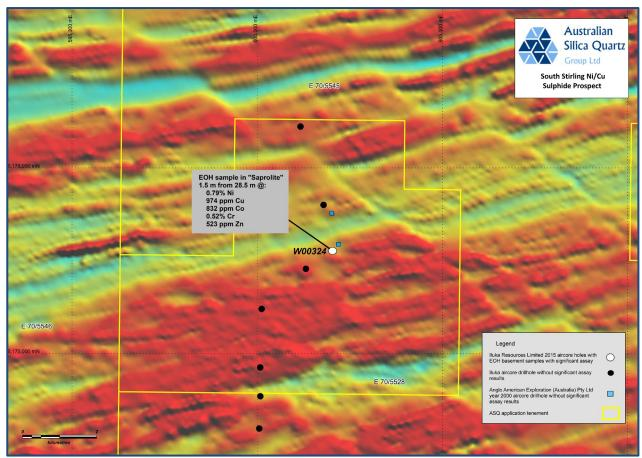


Figure 6. Iluka and Anglo American Exploration (Australia) Pty Ltd broad spaced drilling overlaying airborne magnetics within ASQ exploration Licence applications E70/5528 (central), E70/5545 (east) & E70/5546 (west)

HARDROCK SILICA QUARTZ PROJECTS – WESTERN AUSTRALIA AND QUEENSLAND

The Company has one granted and two application exploration licences in the South West of Western Australia and three granted exploration permits in Far North Queensland. The leases cover known quartz deposits with the potential to contain high purity silica.

A Research and Development program is underway utilising samples collected from the Company's tenement package. The program is investigating innovative processing techniques that could yield high purity product from high grade silica sand or quartz at lower than traditional processing costs.



BAUXITE EXPLORATION ACTIVITIES UNDERTAKEN UNDER THE JOINT VENTURE WITH HD MINING

In 2010 the Company entered into a JV with HD Mining & Investment Pty Ltd (HD Mining) a wholly-owned subsidiary of the Shandong Bureau No1 Institute for Prospecting of Geology & Minerals (Shandong) to explore for bauxite. The JV provides for HD Mining to fund 100% of exploration and feasibility costs for HD Mining to earn:

- (a) a 40% interest in any defined area of exploration on the making a binding commitment by HD Mining to undertake a detailed feasibility study for the commercial mining of the defined area; and
- (b) a further 20% interest in a defined area upon completion of the feasibility study and the making by the JV committee of a decision to commence mining.

The current JV resource stands at 94.7Mt and consists of 93.2Mt Inferred Mineral Resource and 1.5Mt Indicated Mineral Resource (refer full detail in the 23 April 2018 Announcement – 48% increase in Bauxite Resource at Ceres Deposit in Darling Range, WA).

ASQ and HD Mining continue to evaluate the potential for economic development of the Dionysus and the combined Ceres/Athena resource areas (Athena: 36.2Mt, 32.8% available alumina, 2.8% reactive silica, see ASX announcement 15/07/14, Dionysus: 20.3Mt, 32.6% available alumina, 3.4% reactive silica, see ASX announcement 24/03/14, Ceres 21.9Mt, 31.4% available alumina, 3.2% reactive silica (ASQ (2020). 48% increase in Bauxite Resource at Ceres Deposit in Darling Range, WA. ASX Release 23 April 2018).

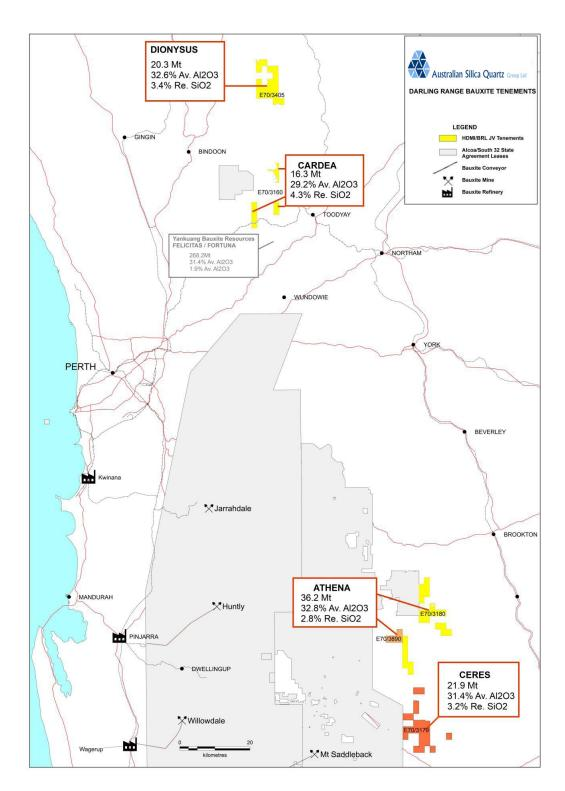


Figure 7 – ASQ/HD JV Mining Darling Range bauxite tenement holding and resource locations

CORPORATE

Summary of Expenditures for the Quarter

During the quarter the Company incurred a total net expenditure from operating activities of \$305k. This was made up of \$150k expended on exploration and evaluation activities, \$213k on administrative and corporate costs, offset by receipts from customers and creditors of \$49k with the balance minor items.

Included in these costs were payments made to Directors of the entity and their associates. These payments were Directors Salaries and Superannuation payments of \$46k, Consulting fees of \$75k, and rental of the Company office of \$12k for the quarter. All payments were made on an arms length basis.

Further details on Quarterly expenditures are included in the Appendix 5B – Quarterly Cashflow Report attached to this Quarterly Report.

Cash Position and Shareholder Information

Australian Silica Quartz Group is in a strong financial position with significant cash reserves and no debt. At 31 March 2021, the Company held AU\$5.86 million in cash.

At 31 March 2021, the Company had 1,101 shareholders and 267,993,712 fully paid ordinary shares on issue with the top 20 shareholders holding 65.94% of the total issued capital.

The Company has 26,000,000 Performance Rights on issue at 31 March 2021, following shareholder approval in December 2020. The Performance Rights were issued in equal tranches over 3 years, which if achieved will convert into 26,000,000 fully paid ordinary shares.

Future Operations

The Board will continue to focus on its Silica and Bauxite Projects, the Julimar ASQ/Devex Joint Venture and seek to enhance the value of these through exploration and development activities.

The Board will continue to manage the Company in the best manner in which to maximise returns to shareholders.

Sam Middlemas, CEO, Australian Silica Quartz Group Ltd

30 April 2021

Competent persons statement

run Modellenas

The information in this document that relates to exploration results and mineral resources is based on data collected under the supervision of Mr Nick Algie, in his capacity as Exploration Manager for Australian Silica Quartz Group Limited. Mr Algie is a registered member of the Australian Institute of Mining and Metallurgy (AusIMM) and has sufficient experience that is relevant to the type of deposit and style of mineralisation under consideration to qualify as a competent person under the 2012 edition of the "Australian Code for Reporting of Exploration Results, Mineral Resources and Ore Reserves". Mr Algie consents to the inclusion of the data in the form and context in which it appears.



SCHEDULE OF MINING TENEMENTS HELD AS AT 30 March 2021 (all 100% owned)

Tenement	Location/ Tenement Name	Status
E70/3160 (a)	Toodyay – Darling Range	Granted
E70/3405 (a)	Victoria Plains – Darling Range	Granted
E70/3179 (a)	Congelin – Darling Range	Granted
E70/3180 (a)	Dattening – Darling Range	Granted
E70/3890 (a)	Wandering – Darling Range	Granted
E63/1853	Merivale	Granted
E63/1962	Merivale East	Granted
E70/4983	Narrikup	Granted
E70/5262	Cheyne	Granted
E70/5270	Ridgetop	Granted
E70/5528	South Stirling	Granted
E70/5647	Kojarena	Granted
E77/2684	Lake Seabrook	Granted
EPM 26702	Mt Eliza	Granted
EPM 26727	Pandanus Creek	Granted
EPM 26741	Douglas Range	Granted
E70/4982	Green Range	Application
E70/5144	Warbrook	Application
E70/5241	Redmond West	Application
E70/5242	Redmond East	Application
E70/5243	Redmond South	Application
E70/5288	Potts Rd	Application
E70/5545	South Stirling - East	Application
E70/5679	Calcalling	Application
E70/5709	Tenterden	Application
E70/5710	Kwornicup	Application

a) These tenements form the HD Mining & Investments Joint Venture. Under the terms of the Joint Venture, HD Mining is required to fund 100% of all exploration and feasibility costs to earn up to 60% of the bauxite rights. HD Mining is currently working towards obtaining a 40% interest in the bauxite rights on the tenements. This will be triggered if HD Mining enters into a binding commitment to undertake a feasibility study on the tenements. Should HD Mining and ASQ make a decision to mine, HD Mining will earn an additional 20% interest in bauxite rights. ASQ maintains 100% interest in other minerals with DevEx currently earning a 50% interest in the other minerals of E70/3405. At the date of this report ASQ still has 100% interest in bauxite on these tenements.

Appendix 5B

Mining exploration entity or oil and gas exploration entity quarterly cash flow report

Name of entity

Australian Silica Quartz Group Ltd		
ABN	Quarter ended ("current quarter")	
72 119 699 982	31 March 2021	

Con	solidated statement of cash flows	Current quarter \$A'000	Year to date (9 Months) \$A'000
1.	Cash flows from operating activities		
1.1	Receipts from customers	49	148
1.2	Payments for		
	(a) exploration & evaluation	(150)	(564)
	(b) development	-	-
	(c) production	-	-
	(d) staff costs	-	-
	(e) administration and corporate costs	(213)	(659)
1.3	Dividends received (see note 3)	-	-
1.4	Interest received	9	25
1.5	Interest and other costs of finance paid	-	-
1.6	Income taxes paid	-	-
1.7	Government grants and tax incentives (Cash Flow Boost 37.5k)	-	50
1.8	Other (provide details if material)	-	-
1.9	Net cash from / (used in) operating activities	(305)	(1,000)

2.	Cash flows from investing activities		
2.1	Payments to acquire or for:		
	(a) entities	-	-
	(b) tenements	-	-
	(c) property, plant and equipment	(1)	(1)
	(d) exploration & evaluation	-	-
	(e) investments	-	-
	(f) other non-current assets	-	-

ASX Listing Rules Appendix 5B (17/07/20)

Con	solidated statement of cash flows	Current quarter \$A'000	Year to date (9 Months) \$A'000
2.2	Proceeds from the disposal of:		
	(a) entities	-	-
	(b) tenements	-	-
	(c) property, plant and equipment	-	-
	(d) investments	-	-
	(e) other non-current assets	-	-
2.3	Cash flows from loans to other entities	-	-
2.4	Dividends received (see note 3)	-	-
2.5	Other (provide details if material)	-	-
2.6	Net cash from / (used in) investing activities	(1)	(1)

3.	Cash flows from financing activities		
3.1	Proceeds from issues of equity securities (excluding convertible debt securities)	-	3,750
3.2	Proceeds from issue of convertible debt securities	-	-
3.3	Proceeds from exercise of options	-	-
3.4	Transaction costs related to issues of equity securities or convertible debt securities	-	(168)
3.5	Proceeds from borrowings	-	-
3.6	Repayment of borrowings	-	-
3.7	Transaction costs related to loans and borrowings	-	-
3.8	Dividends paid	-	-
3.9	Other (provide details if material)	-	-
3.10	Net cash from / (used in) financing activities	-	3,582

4.	Net increase / (decrease) in cash and cash equivalents for the period		
4.1	Cash and cash equivalents at beginning of period	6,163	3,276
4.2	Net cash from / (used in) operating activities (item 1.9 above)	(305)	(1,000)
4.3	Net cash from / (used in) investing activities (item 2.6 above)	(1)	(1)
4.4	Net cash from / (used in) financing activities (item 3.10 above)	-	3,582

Con	solidated statement of cash flows	Current quarter \$A'000	Year to date (9 Months) \$A'000
4.5	Effect of movement in exchange rates on cash held	-	-
4.6	Cash and cash equivalents at end of period	5,857	5,857

5.	Reconciliation of cash and cash equivalents at the end of the quarter (as shown in the consolidated statement of cash flows) to the related items in the accounts	Current quarter \$A'000	Previous quarter \$A'000
5.1	Bank balances	257	213
5.2	Call deposits	5,600	5,950
5.3	Bank overdrafts	-	-
5.4	Other (provide details)	-	-
5.5	Cash and cash equivalents at end of quarter (should equal item 4.6 above)	5,857	6,163

6.	Payments to related parties of the entity and their associates	Current quarter \$A'000
6.1	Aggregate amount of payments to related parties and their associates included in item 1	134
6.2	Aggregate amount of payments to related parties and their associates included in item 2	-

Note: if any amounts are shown in items 6.1 or 6.2, your quarterly activity report must include a description of, and an explanation for, such payments.

Item 6 includes amounts paid to directors as follows:

Salary & Super 46.5k
Consulting fee 75.0k
Rent of premises paid to associates 12.2k

7.	Financing facilities Note: the term "facility' includes all forms of financing arrangements available to the entity. Add notes as necessary for an understanding of the sources of finance available to the entity.	Total facility amount at quarter end \$A'000	Amount drawn at quarter end \$A'000	
7.1	Loan facilities	-	-	
7.2	Credit standby arrangements	-	-	
7.3	Other (please specify)	-	-	
7.4	Total financing facilities	-	-	
7.5	Unused financing facilities available at quarter end -			
7.6	Include in the box below a description of each facility above, including the lender, interest rate, maturity date and whether it is secured or unsecured. If any additional financing facilities have been entered into or are proposed to be entered into after quarter end, include a note providing details of those facilities as well.			

8.	Estimated cash available for future operating activities	\$A'000
8.1	Net cash from / (used in) operating activities (item 1.9)	(305)
8.2	(Payments for exploration & evaluation classified as investing activities) (item 2.1(d))	-
8.3	Total relevant outgoings (item 8.1 + item 8.2)	(305)
8.4	Cash and cash equivalents at quarter end (item 4.6)	5,857
8.5	Unused finance facilities available at quarter end (item 7.5)	-
8.6	Total available funding (item 8.4 + item 8.5)	5,857
8.7	Estimated quarters of funding available (item 8.6 divided by item 8.3)	19.2
	Note: if the entity has reported positive relevant outgoings (ie a net cash inflow) in item 8	2 anguar itam 9 7 as "N/A"

Note: if the entity has reported positive relevant outgoings (ie a net cash inflow) in item 8.3, answer item 8.7 as "N/A". Otherwise, a figure for the estimated quarters of funding available must be included in item 8.7.

8.8 If item 8.7 is less than 2 quarters, please provide answers to the following questions:

8.8.1 Does the entity expect that it will continue to have the current level of net operating cash flows for the time being and, if not, why not?

Α	nsv	ve	r• I	N	Ά

8.8.2 Has the entity taken any steps, or does it propose to take any steps, to raise further cash to fund its operations and, if so, what are those steps and how likely does it believe that they will be successful?

8.8.3	Does the entity expect to be able to continue its operations and to meet its business objectives and, if so, on what basis?
Answei	r: N/A

Note: where item 8.7 is less than 2 quarters, all of questions 8.8.1, 8.8.2 and 8.8.3 above must be answered.

Compliance statement

- 1 This statement has been prepared in accordance with accounting standards and policies which comply with Listing Rule 19.11A.
- 2 This statement gives a true and fair view of the matters disclosed.

Data	20 4 1 2024
Date:	30 April 2021

Authorised by:

By the Board

Notes

- This quarterly cash flow report and the accompanying activity report provide a basis for informing the market about the entity's activities for the past quarter, how they have been financed and the effect this has had on its cash position. An entity that wishes to disclose additional information over and above the minimum required under the Listing Rules is encouraged to do so.
- If this quarterly cash flow report has been prepared in accordance with Australian Accounting Standards, the definitions in, and provisions of, AASB 6: Exploration for and Evaluation of Mineral Resources and AASB 107: Statement of Cash Flows apply to this report. If this quarterly cash flow report has been prepared in accordance with other accounting standards agreed by ASX pursuant to Listing Rule 19.11A, the corresponding equivalent standards apply to this report.
- 3. Dividends received may be classified either as cash flows from operating activities or cash flows from investing activities, depending on the accounting policy of the entity.
- 4. If this report has been authorised for release to the market by your board of directors, you can insert here: "By the board". If it has been authorised for release to the market by a committee of your board of directors, you can insert here: "By the [name of board committee eg Audit and Risk Committee]". If it has been authorised for release to the market by a disclosure committee, you can insert here: "By the Disclosure Committee".
- 5. If this report has been authorised for release to the market by your board of directors and you wish to hold yourself out as complying with recommendation 4.2 of the ASX Corporate Governance Council's *Corporate Governance Principles and Recommendations*, the board should have received a declaration from its CEO and CFO that, in their opinion, the financial records of the entity have been properly maintained, that this report complies with the appropriate accounting standards and gives a true and fair view of the cash flows of the entity, and that their opinion has been formed on the basis of a sound system of risk management and internal control which is operating effectively.